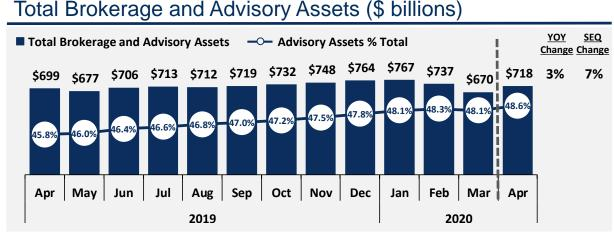

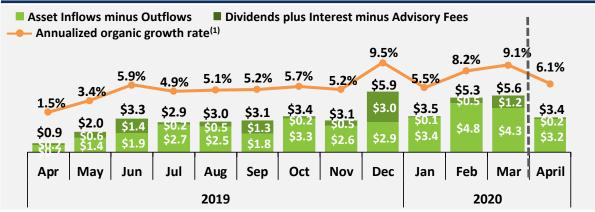
## LPLA April 2020 Monthly Metrics Dashboard



## Client Cash Balances (\$ billions)



## Total Net New Assets (\$ billions)



## Net Buy (Sell) Activity (\$ billions)

