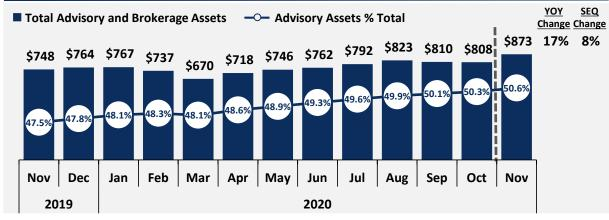
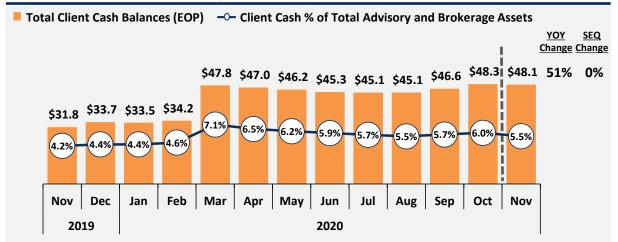
LPLA November 2020 Monthly Metrics Dashboard

(Posted December 15, 2020)

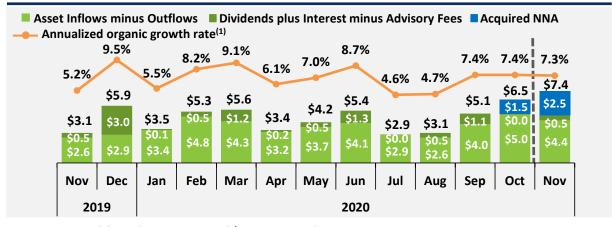
Total Advisory and Brokerage Assets (\$ billions)



Client Cash Balances (\$ billions)



Total Net New Assets (\$ billions)



Net Buy (Sell) Activity (\$ billions)



(1) Calculated as current period Total Net New Assets multiplied by twelve, divided by preceding period Total Advisory and Brokerage Assets.